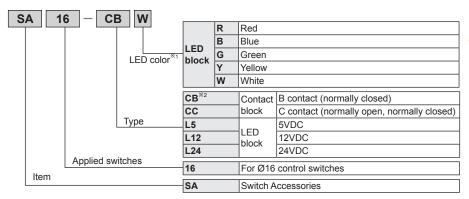
AAccessories

Common Accessories

Contact Blocks and LED Blocks for Ø16 Control Switches

Ordering Information



Contact block and LED block removal
 Separate the unit using a flat-head (-) screwdriver.



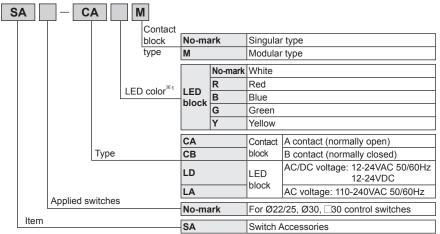
- X1. Only for LED blocks.
- X2. Only for Ø16 emergency switches.

Item	Appearance	Model	Туре	Features
Contact block	SA16-CB 250/AC 3A Autorics	SA16-CB	B contact (normally closed)	For Ø16 emergency switches
	SA16-CC 250VACJAI (10VA 5A Autonics	SA16-CC	C contact (normally open, normally closed)	_
LED block	SA16-L5R RAYDO 25m/Autonics	SA16-L5□ (5VDC) SA16-L12□ (12VDC) SA16-L24□ (24VDC)	DC voltage type	Diverse, vibrant, high luminance LEDs (red, blue, green, yellow, white)



Contact Blocks and LED Blocks for Ø22/25, Ø30, □30 Control Switches

Ordering Information



 Contact block and LED block removal Separate the unit using a flat-head (-) screwdriver.



X1. Only for LED blocks.

Item	Appearance	Model	Туре	Features	
Modular type contact block	Autonics SA-CAM 3	SA-CAM	A contact (normally open)	Ring or spade terminals / Multi-connection (up to 3 units)	
	Autonics SA-CBM 1. 3 [∞] 2. 2 3 3 5 5 5 5 5 5 5 5 5 5 5 5 5 5 5 5 5	SA-CBM	B contact (normally closed)		
Singular type contact block	Autonics SA-CA a	SA-CA	A contact (normally open)	Spade terminals only / Loose screw prevention	
	Autonics SA-CB JEGG J. FRIE CE BROOKE-6-1 2004-C-6-A 1104/C-(5A NOTI SHARK-CEBS AUGUS	SA-CB	B contact (normally closed)		
Modular type LED block	Autorics SA-LDM	SA-LD⊡M	AC/DC voltage type 12-24VAC 50/60Hz 12-24VDC	Diverse, vibrant, high luminance LEDs (Red, Blue, Green, Yellow, White)	
	Autonics SA-LAM LII-di-LI SPAIN CE 10-2000C, forA TO DESCRIPTION TO THE	SA-LA□M	AC voltage type 110-220VAC 50/60Hz		
Singular type LED block	Autorics SA-LD (LI-90-ID PM C C	SA-LD□	AC/DC voltage type 12-24VAC 50/60Hz 12-24VDC		
	Autorics SA-LA (1996) 10-20/40, 10mA 10-20/40, 10mA	SA-LA□	AC voltage type 110-220VAC 50/60Hz		

Control Switches

Ø16

□30

Ø22/25 Ø30

Push Button Switches

Square

Selector Switches

Square
Rectangular

Key Selector Switches

Round
Square
Rectangular

Double Push Button Switches

Mushroom-head Push Button Switches

Switches

Pilot Lights

Accessories

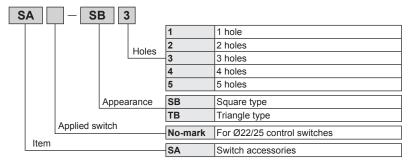
Buzzers

Autonics A-107

(A) Accessories

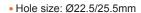
Switch Enclosures for Ø22/25 Control Switches

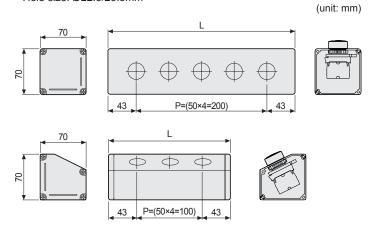
Ordering Information





XYou can order the other size and the number of holes.





Holes	L
1	86mm
2	136mm
3	186mm
4	236mm
5	286mm

Locking Handle for Switches

Applied switches	Appearance	Model	Note
Ø16	O	SA16-LH	For locking switch nuts behind the
Ø22/25, Ø30 ^{×1} , □30	0	SA-LH	panels

X1. Except Ø30 round pressure switches (extended).



Accessories By Item

(unit: mm)

				(unit: mm)	
Item	Appearance	Model	Dimensions	Note	
Emergency switch nameplates	EMERGENCY BUSH STOR	SA-NS	Size : D60×d25	Standard and illuminated nameplates are available for emergency switches. ※ Illuminated nameplates are	
	SUSH STOP	SA-NL	Size : D80×d25	optional. ※ D60 emergency switches (S2ER-E5R□) are not compatible with SA-NS nameplates	
Protective shrouds for emergency switches		SA-EG1	\$ \\ \frac{8}{\omega_{60}} \\ \frac{25.2}{\omega_{60}} \end{array}	Protective shrouds to prevent accidental/incorrect operation	
		SA-EG2/ SA-EG3	16 38.5 49.8 64	SA-EG2 Ø22.5 SA-EG3 Ø25.5	
Waterproof cap for ø22/25 round push button switches		SA-WP (non-illuminated/ extended)	ZE 0 14.5	IP65 protection structure with waterproof cap	
		SA-WL (illuminated/ extended)	ZE 0 17.5		
Lens remover for Ø16 push button control switches or pilot lights		SA16-RM		Lens remover for push button control switches or pilot lights	

Autonics A-109

Control Switches

Ø16 Ø22/25

30

Push Button Switches

□30

Square

Selector

Round

Square Rectangular

Key Selector Switches

> Square Rectangular

Double Push Button Switches

Mushroom-head Push Button Switches

Emergency Switches

Pilot Lights

Accessories

Buzzers